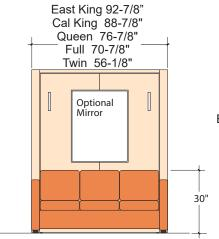
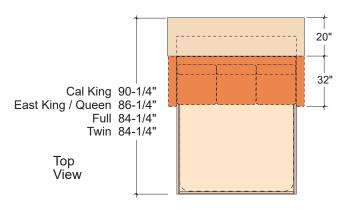
Sofa-WallBed: Broadway & Symphony Series



For the sofa, a wide variety of optional arm, cushion, back, and skirt styles are available.

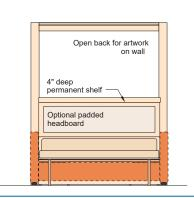


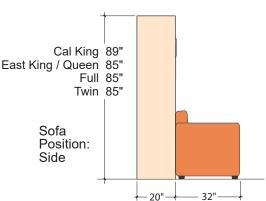
Sofa

Front

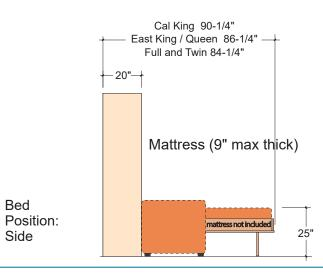
Position:

EZ Motion option provides fully automatic operation - no need to remove any cushions when lowering the bed.





- The cabinet and bed of the Broadway Series Sofa-WallBed are built of melamine over particle board with the Textured series using a textured melamine finish. The Symphony Series Sofa-WallBed is built of Maple veneer with the Premium Series using other wood veneers over particle board. See Finish Sheet or panel samples for all finishes.
- The sofa is constructed of hardwood, plywood, and kiln-dried architectural-grade lumber. Frames are gusseted and screwed.
 Seats are supported by heavy gauge, coated springs.
- Mattress (not included) is supported on a shallow bunkie board for superb comfort. Standard mattress thickness is 9" but can be increased to 12-1/2" by choosing the Virtuoso option package.
- · All Sofa-WallBed are completely free-standing.
- · All Sofa-WallBeds coordinate in height, depth, and finishes with the Inova TableBeds and cabinet systems.





Bed

Front

Position: